# Feeding ecology and habitat of Late Pleistocene *Equus* horses from west-central Mexico using carbon and oxygen isotopes variation

Alejandro H. Marín-Leyva<sup>1,\*</sup>, Joaquín Arroyo-Cabrales<sup>2</sup>, María Luisa García-Zepeda<sup>1</sup>, Javier Ponce-Saavedra<sup>3</sup>, Peter Schaaf<sup>4</sup>, Víctor Adrían Pérez-Crespo<sup>5</sup>, Pedro Morales-Puente<sup>6</sup>, Edith Cienfuegos-Alvarado<sup>6</sup>, and María Teresa Alberdi<sup>7</sup>

<sup>1</sup>Laboratorio de Paleontología, Facultad de Biología, Universidad Michoacana de San Nicolás de Hidalgo,

Edificio R 2º piso, Ciudad Universitaria, C.P. 58030, Morelia, Michoacán, Mexico.

<sup>2</sup> Laboratorio de Arqueozoología "M. en C. Ticul Álvarez Solórzano", Subdirección de Laboratorios y Apoyo Académico,

- <sup>3</sup>Laboratorio de Entomología "Biol. Sócrates Cisneros Paz", Facultad de Biología, Universidad Michoacana de San Nicolás de Hidalgo,
- Edificio B4 2º piso, Ciudad Universitaria, C.P. 58030, Morelia, Michoacán, Mexico.
- <sup>4</sup> Instituto de Geofísica, Universidad Nacional Autónoma de México, Circuito de la Investigación Científica S/N, Ciudad Universitaria, Del. Coyoacán, C.P. 04150, Ciudad de México, Mexico.
- <sup>5</sup> Escuela de Biología, Benemérita Universidad Autónoma de Puebla, Edificio 112 A, C.P. 72570, Puebla, Mexico.

<sup>6</sup> Instituto de Geología, Universidad Nacional Autónoma de México, Circuito de la Investigación Científica S/N, Ciudad Universitaria, Del. Coyoacán, C.P. 04150, Ciudad de México, Mexico.

<sup>7</sup> Departamento de Paleobiología, Museo Nacional de Ciencias Naturales, CSIC, José Gutiérrez Abascal, 2, 28006, Madrid, Spain. \*alexmanleyva@gmail.com

#### ABSTRACT

Using carbon and oxygen stable isotopes we analyzed the diet and habitat of three Late Pleistocene horses (Equus mexicanus, E. conversidens, and E. cedralensis) from two localities in west-central Mexico. Our objective was to evaluate dietary adaptability and resource partitioning, which would reflect the environmental conditions of the localities on which horses fed, and would support the ecological scenario predicted from morphology and ecomorphology. Our preliminary results show the presence of two feeding styles in La Cinta-Portalitos, indicating some resource partition and a more diverse environment: one of E. mexicanus with a diet composed by C<sub>3</sub>/C<sub>4</sub> plants, and another one of *E. conversidens* and *E. cedralensis* with high consumption of C4 plants. Contrastingly, in La Piedad-Santa Ana only one feeding group was present, in which the three horse species fed mainly on C4 plants, thus possibly demonstrating the absence of resource partitioning and the abundance of a single food plant resource for horses. The major dietary variation we recorded was in E. mexicanus, followed by that in E. cedralensis and E. conversidens, which evidences that in the past, horses exhibited a more diverse diet related both to an eclectic behavior and to the varied environmental conditions in which they lived. We also found that the ecological predictions (habitat) based on ecomorphological characteristics were supported for some populations, but not for others; this indicates a complex relation between body mass, limb proportions and diet, more research being needed for better understanding of this relation. Finally, our results suggest a highly heterogeneous habitat with a mixture of C3

and  $C_4$  plants in La Cinta-Portalitos, and a more open scenario with a higher diversity of  $C_4$  plants and presence of woody vegetation of  $C_3$  plants in La Piedad-Santa Ana.

Key words: Mexican horses; Rancholabrean; stable isotopes;  $\delta^{13}$ C;  $\delta^{18}$ O; resource partitioning.

## RESUMEN

A partir de datos de isótopos estables de carbono y oxígeno se analizan la dieta y el hábitat de tres especies de caballos del Pleistoceno tardío (Equus mexicanus, E. conversidens y E. cedralensis) en dos localidades del centro occidente de México. El objetivo fue encontrar la capacidad de adaptación a la dieta y la partición de los recursos, lo que reflejaría las condiciones ambientales de las localidades que utilizaban para alimentarse, y apoyaría la ecología predicha por la morfología y ecomorfología. Los resultados muestran la presencia de dos tipos de alimentación en La Cinta-Portalitos, uno conformado por E. mexicanus con una dieta compuesta por plantas  $C_3/C_4 y$  otro por E. conversidens y *E.* cedralensis con un alto consumo de plantas  $C_{4}$ , indicando partición de recursos y un ambiente más diverso, mientras que para La Piedad-Santa Ana sólo se identificó un grupo alimentario conformado por las tres especies, con una dieta principalmente compuesta por plantas  $C_4$ , lo que demostraría la no partición de recursos o la abundancia de uno. E. mexicanus exhibe la mayor variación alimentaria, seguido por E. cedralensis y E. conversidens, lo cual evidencia que algunos caballos en el

Instituto Nacional de Antropología e Historia, Moneda #16, Col. Centro, C.P. 06060, Ciudad de México, Mexico.

Marín-Leyva, A.H., Arroyo-Cabrales, J., García-Zepeda, M.L., Ponce-Saavedra, J., Schaaf, P., Pérez-Crespo, V.A., Morales-Puente, P., Cienfuegos-Alvarado, E., Alberdi, M.T., 2016, Feeding ecology and habitat of Late Pleistocene *Equus* horses from west-central Mexico using carbon and oxygen isotopes variation: Revista Mexicana de Ciencias Geológicas, v. 33, núm. 2, p. 157-169.

pasado tenían una dieta más diversa relacionada con un comportamiento más ecléctico y que variaba con las condiciones ambientales en las que vivían. Se encontró que las predicciones ecológicas (hábitat) con base en características ecomorfológicas se cumplían en algunas poblaciones, sin embargo en otras no, por lo que la relación entre la masa corporal, las proporciones de las extremidades y la dieta es compleja y serían necesarios más estudios para su mejor entendimiento. Finalmente, los resultados sugieren un hábitat altamente heterogéneo con una mezcla de plantas  $C_3 y C_4$  para La Cinta-Portalitos, y un escenario más abierto con una diversidad de plantas  $C_4$  más alta y con la presencia de vegetación leñosa de plantas  $C_3$  en La Piedad-Santa Ana

Palabras clave: Caballos mexicanos; Rancholabreano; isótopos estables;  $\delta^{13}$ C;  $\delta^{18}$ O; partición de recursos.

# INTRODUCTION

Values for  $\delta^{13}$ C and  $\delta^{18}$ O in fossil and current cetartiodactyls, perissodactyls, and proboscideans tend to reflect diet and habitats (Cerling and Harris, 1999; MacFadden *et al.*, 1999; Feranec and MacFadden, 2000; Pérez-Crespo *et al.*, 2009, 2012a, 2012b, 2014; Gutiérrez-Bedolla *et al.*, 2016), and can be used as proxies for the paleoenvironmental reconstruction of the sites.

In Mexico, more than 25 species of Pleistocene *Equus* horses have been reported (see further discussion in Alberdi *et al.*, 2014). In the Rancholabrean North American Land Mammal Age (NALMA) (*ca.* 160 ka to 9.5 ka; Bell *et al.*, 2004), horses were represented by three species in west-central and north-central Mexico: *Equus mexicanus* Hibbard, 1955; *E. conversidens* Owen, 1869; and *E. cedralensis* Alberdi *et al.*, 2014. These species had similar morphologies relating them to the genus *Equus*, however noticeable differences exist in some craniodental measurements, limb proportions, and body mass: the species *E. mexicanus* was large, had robust limbs, and a high body mass; *E. conversidens* was medium-sized, had robust limbs, and an intermediate body mass; and *E. cedralensis* was small-sized, had slender limbs, and a low body mass (Marín-Leyva, 2011; Alberdi *et al.*, 2014).

We have assumed that these three horse species were sympatric since they have been found together in at least three localities in Mexico, one in the north-central region studied by Alberdi *et al.* (2014) in Cedral, San Luis Potosí, and two in the west-central region reported by Marín-Leyva (2011) in La Cinta-Portalitos and La Piedad-Santa Ana, in the states of Michoacán and Guanajuato (Figure 1). Based on that assumption, we proposed that the morphological and ecomorphological differences in size, limb proportions, and body mass could have provided these sympatric species the ability of living in different microhabitats and of having different diets by means of sharing the same macrohabitat through resource use and partitioning.

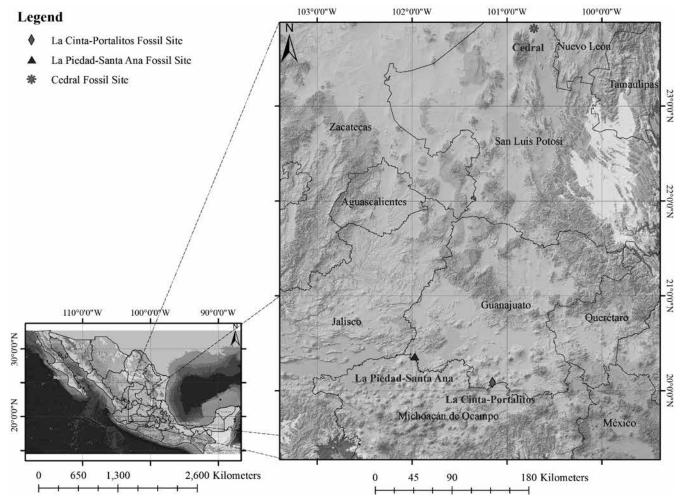


Figure 1. Geographical location of La Cinta-Portalitos and La Piedad-Santa Ana areas in the states of Michoacán and Guanajuato, west-central Mexico, and the Cedral area in the state of San Luis Potosí, north-central Mexico.

The two known localities of *Equus* in west-central Mexico were dated by Marín-Leyva (2011) as Late Pleistocene: La Cinta-Portalitos, with presence of a paleolake and characterized by an heterogeneous geomorphology and diversity of ecological niches; and La Piedad-Santa Ana, with a fluvial system and more homogeneous geomorphology and habitat diversity. Both sites are about 100 kilometers apart and are located in the Lerma-Chapala basin within the Trans-Mexican Volcanic Belt morphotectonic province (*sensu* Ferrusquía-Villafranca *et al.*, 2010) (Figure 1). These sites provide an excellent opportunity to evaluate the diet and habitat of two populations of the three above-mentioned sympatric horse species by means of stable carbon and oxygen isotopes, with the objective of finding the degree of dietary adaptability and resource partitioning that would reflect the environmental conditions of the localities they used to feed upon, also providing support to the habitat predicted from the morphology and ecomorphology.

#### Diet and habitat analysis using stable isotopes

The main reason why stable isotopes extracted from fossils can be used for research on past ecological or environmental conditions is because plants and surface waters in terrestrial landscapes show different isotopic proportions that are transferred to the consumer organisms (Fricke, 2007).

Based on the fact that there are three metabolic pathways in plants for photosynthesis and carbon fixation  $-C_3$  or Calvin-Benson cycle metabolism (O'Leary, 1981; Lee-Thorp *et al.*, 1989; Cerling *et al.*, 1997; Koch *et al.*, 1998), C<sub>4</sub> or Hatch-Slack cycle metabolism (Bender, 1971; Smith and Epstein, 1971; Vogel, 1978; Ehleringer *et al.*, 1986, 1991; Cerling *et al.*, 1993), and CAM or crassulacean acid metabolism (Decker and de Wit, 2005; Andrade, *et al.*, 2007)– the stable isotopes of carbon can be used for inferring dietary preferences and type of habitat of Pleistocene herbivore and carnivore mammals (for example: Koch *et al.*, 1998; MacFadden *et al.*, 1999; Feranec and MacFadden, 2000; Palmqvist *et al.*, 2003; Feranec, 2004; Pérez-Crespo *et al.*, 2009, 2012a, 2012b, 2014).

Large ungulate mammals incorporate to their tooth enamel the carbon contained in the plant they consume with an additional enrichment of  $\delta^{13}$ C of 14‰ ± 0.5‰ (Cerling and Harris, 1999). Mammals feeding exclusively on C<sub>3</sub> plants have  $\delta^{13}$ C values of from -19‰ to -9‰, while those consuming only C<sub>4</sub> plants have  $\delta^{13}$ C values between -2‰ and +2‰. Animals with a mixed diet will show  $\delta^{13}$ C values intermediate to those in C<sub>3</sub> and C<sub>4</sub> plants (Hofmann and Stewart, 1972; MacFadden and Cerling, 1996). Because of this, the relative proportion of C<sub>3</sub> and C<sub>4</sub> plants in the diet of a fossil animal allows for obtaining data about the ecological behavior of extinct species (Koch *et al.*, 1998).

Stable isotopes of oxygen are also used for obtaining data on environmental conditions (temperature and precipitation) from mammal tooth enamel (Longinelli and Nuti, 1973; Kolodny *et al.*, 1983; Longinelli, 1984; D'Angela and Longinelli, 1990; Hoppe *et al.*, 2005). Oxygen isotopes are useful because mammal teeth mineralize under a constant temperature (~37 °C) in balance with corporal water, so that the water used for drinking determines the values of  $\delta^{18}$ O present in the body (Luz *et al.*, 1984; Bryant and Froelich, 1995; Kohn, 1996; Hoppe *et al.*, 2005).

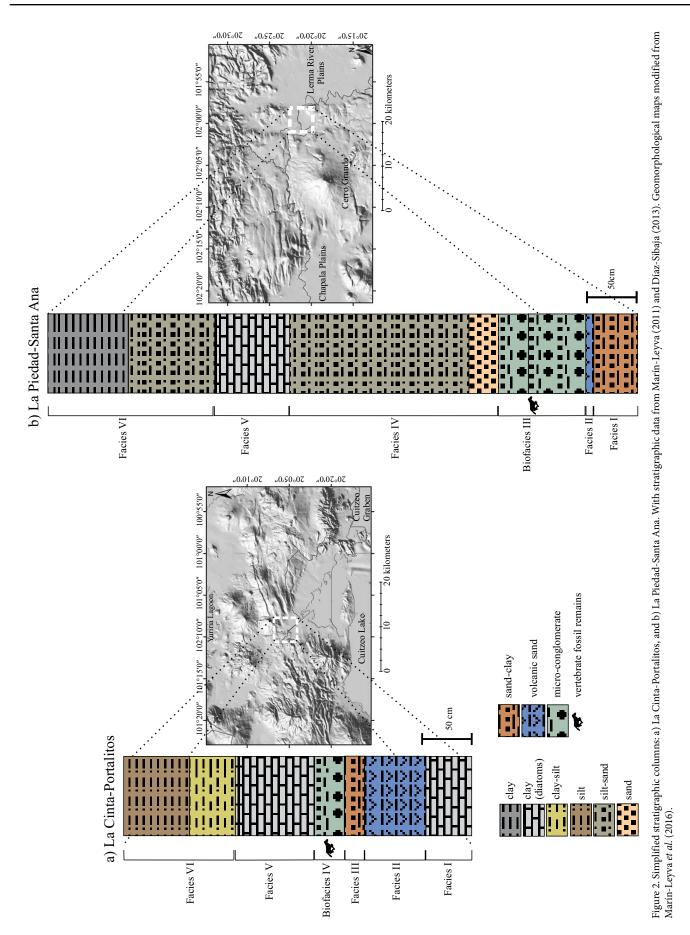
The isotopic composition of oxygen in the teeth of mammals is related to oxygen entering and leaving the body (Bryant and Froelich, 1995; Kohn, 1996; Sponheimer and Lee-Thorp, 2001). The main oxygen sources are atmospheric  $O_2$ , oxygen from liquid water, and oxygen from food (Sponheimer and Lee-Thorp, 2001). The main ways in which the body gets rid of oxygen are: breathing (CO<sub>2</sub>), excretion of liquid water, and emissions of water vapor. This is interesting because animals have different physiological mechanisms for relieving heat stress (Wong *et al.*, 1988). For <sup>18</sup>O we follow Hoppe *et al.* (2005) conception of horses being obligate drinkers, so that  $\delta^{18}$ O values are controlled by the isotopic composition of the water they drink. Some studies show that the  $\delta^{18}$ O values in bones and teeth of modern equids from different latitudes correlate with the  $\delta^{18}$ O values of local water (Bryant *et al.*, 1994; Sánchez *et al.*, 1994; Delgado *et al.*, 1995); however other studies show that in extreme conditions, such as in arid zones, modern horses from a single population can display a wide range of  $\delta^{18}$ O values from 4.5 °/<sub>00</sub> to 6.5 °/<sub>00</sub> (Hoppe *et al.*, 2004a), while in temperate environments this same value is of approximately of 5 °/<sub>00</sub> (Hoppe *et al.*, 2005).

## **REGIONAL SETTING**

The two areas where materials herein studied were collected are within the hydrological region of Lerma-Chapala and were dated as Late Pleistocene. The area of La Cinta-Portalitos (hereafter abbreviated as LC-PT) is located between the villages of La Cinta, Michoacán, and Portalitos, Guanajuato, within the Cuitzeo basin. The studied area La Piedad-Santa Ana (hereafter abbreviated as LP-SA) is located within the Lower Lerma basin between the towns of La Piedad de Cabadas, Michoacán, and Santa Ana Pacueco, Guanajuato (Figures 1, 2). Vertebrates from the latter two localities were assigned to the Rancholabrean NALMA dated at ca. 160 ka to 9.5 ka (Bell et al., 2004; García-Zepeda, 2006; Díaz-Sibaja, 2013) because there are no radiometric ages of 14C for both sites, and therefore, an accurate temporary location is lacking for samples. The faunal assemblage is varied and extensive, comprising numerous vertebrate taxa, including amphibians and reptiles, of which 14 are large mammals weighting above 44 kg. The perissodactyls are the most numerous and important components of the terrestrial ecosystems, followed by proboscideans, cetartiodactyls, and rodents.

The LC-PT area (Figures 1, 2a) has a heterogeneous geomorphology that is subdivided in four zones: NE, with shield-type volcanic edifices with normal faults, part of the northern portion of Cuitzeo graben (Israde-Alcántara et al., 2010a); NW, with monogenetic and shield-type volcanic edifices; SW, with presence of the oldest volcanic rocks; and S, with drainage altered by agricultural activity and a portion of the extant lake (Marín-Leyva, 2011). Six lithological and paleontological facies are recognized for this locality: Facies I, lacustrine, clay with diatoms, low energy and stable lake; Facies II, igneous, volcanic sand, medium energy; Facies III, fluvial-lacustrine, sand and clay, medium energy; Biofacies IV, fluvial-lacustrine, microconglomerate, medium energy with micro and macro vertebrate fossils; Facies V, lacustrine, clay with diatoms, low energy; and Facies VI, soils, silt, low energy (Figure 2a). All the vertebrate remains are located in one single stratigraphic layer that form the Biofacies IV with a time resolution according to Behrensmeyer et al. (1992) of 10<sup>-3</sup>-10<sup>1</sup> years. The associated large fauna includes mammoth (Mammuthus columbi), giant bison (Bison latifrons), ancient bison (Bison antiquus), camel (Camelops hesternus), llama (Hemiauchenia sp.), white-tailed deer (Odocoileus virginianus), mule deer (Odocoileus hemionus), deer (Odocoileus lucasi), and tayassuid (Platygonus sp.). Other vertebrates include the rodents Microtus sp., Neotoma sp., Sigmodon sp., and Spermophilus sp., the snake Elaphe guttata, and the amphibians Lithobates pipiens and Ambystoma sp. (García-Zepeda, 2006; Pérez-González and Godínez-García; Marín-Leyva, 2008, 2011; Plata-Ramírez, 2012; Díaz-Sibaja, 2013; Díaz-Sibaja et al., 2014; Gutiérrez-Bedolla et al., 2016).

The site of LC-PT was dated indirectly by Marín-Leyva (2011) using stratigraphic layers, sedimentation rates, and 18 accelerator mass spectroscopy (AMS) <sup>14</sup>C dates from Israde-Alcántara *et al.* (2010b), who found that the vertebrate remains from LC-PT could have an age of



between 32, 565 and 18,500 years before present (BP). However, these dates assigned to the fossil site need to be taken carefully because they were not made directly on the fossils.

The LP-SA area (Figures 1, 2b) has a homogeneous geomorphology that is subdivided in four zones: NW, part of the Lerma river between highland and hills; W, part of the Chapala plains; SW, with the volcanic edifice of Cerro Grande; SE, part of the Lerma river great plains. For this site, six lithological and paleontological facies are recognized: Facies I, fluvio-lacustrine, sand with clay, medium to high energy; Facies II, igneous, volcanic sand, medium energy; Biofacies III, micro and macro-conglomerate, high energy with macrovertebrate fossils; Facies IV, fluvial, sand and silt, medium to high energy; Facies V, lacustrine, clay with diatoms, low energy; and Facies VI, soils, clay, silt with sand, low to medium energy (Figure 2b). Like in the fossil site of LC-PT, all vertebrate remains from LP-SA are located in one single stratigraphic layer that forms the Biofacies III with a time resolution according to Behrensmeyer *et al.* (1992) of 10<sup>0</sup>-10<sup>4</sup> years. In this site there is also presence of mammoth, giant bison, ancient bison, camel, llamas and white-tailed deer (Plata-Ramírez, 2012; Díaz-Sibaja, 2013; Díaz-Sibaja et al., 2014; Gutiérrez-Bedolla et al., 2016).

The fossil sites contain similar taxa richness, including marker species characteristic of Rancholabrean age, like *Bison latifrons* and *Bison antiquus* (Bell *et al.*, 2004). According to Díaz-Sibaja (2013) and the ranges of radiocarbon ages for these two species of *Bison*, the sites of LC-PT and LP-SA could have a relative age of between  $51 \pm 1.5$  and  $8.39 \pm 0.14$  ka BP.

A similar fauna composition is found in both localities, a fact that contrasts with the different environments in which they inhabited (lacustrine in LC-PT and fluvial in LP-SA). Several paleoenvironmental studies including analyses of pollen and diatoms have been carried out in LC-PT (Israde-Alcántara *et al.*, 2002, 2010b; Caballero *et al.*, 2010), but no paleoenvironmental reconstructions are available for LP-SA.

## MATERIALS AND METHODS

## Samples, enamel preparation, and statistical analyses

Individual premolars and molars belonging to the genus *Equus* collected from the Biofacies IV in LC-PT and Biofacies III in LP-SA were assigned to species according to morphometry of craniodental characteristics following Marín-Leyva (2011) and Alberdi *et al.* (2014), and specimens of the same taxon were grouped as a population. Samples of the teeth used in this study are presented in Figure 3.

Only five samples were available for our study, although Hoppe *et al.* (2005) recommended a larger sample size of more than nine specimens per population. Therefore, according with Hoppe *et al.* (2005) our results could be regarded as preliminary. However, we consider our data to be meaningful for comparison with other samples of the same species from Cedral, San Luis Potosí (Pérez-Crespo *et al.*, 2009). For this study we chose the fourth upper premolar (P4), and the third upper molar (M3), because these teeth mineralize from ~16 to 54 and ~18 to 58 months after nursing, respectively (quasi-contemporaneous) (Hoppe *et al.*, 2004b).

We followed the technique proposed by Koch *et al.* (1997) for enamel extraction and pretreatment. Previous X-ray diffraction (XRD) studies show that there are no diagenetic alterations in the enamel of the analyzed teeth (García-Reyes, 2004). Using a Dremel power drill with a dentist bit, 20 mg of enamel were obtained from each premolar and molar. In order to assure that the bulk sample represents material mineralized during an entire year of growth, the enamel was collected from a region encompassing ~3 to ~4 cm vertically (Hoppe *et al.*, 2004b). The enamel sample was powdered with an agate mortar and pistil, and sieved to obtain the finest powder; 10 ml of 30 % hydrogen peroxide were added and the samples incubated for two hours at room temperature. The peroxide was then decanted and the sample was washed three times with distilled water.

After washing, a 1 M acetic acid and sodium acetate solution was added, leaving it to incubate for nine hours at room temperature. The solution was then decanted and the sample was again washed three times with distilled water. Finally, any remaining water was eliminated by addition of ethyl alcohol and samples were dried in an oven at 90 °C for 12 h.

Samples were sent to the *Laboratorio Universitario de Geoquímica Isotópica* (LUGIS) at the *Instituto de Geología* of *Universidad Nacional Autónoma de México* (UNAM), and assayed with a Finnigan MAT 253 mass spectrometer with a dual inlet system, and GasBench auxiliary equipment with a GC Pal autosampler with a temperature-controlled aluminum plate adjoined to the mass spectrometer (Révész and Landwehr, 2002). Standards were analyzed in duplicate to accomplish a higher precision. Results were reported as  $\delta^{18}O_{VPDB}$  and  $\delta^{13}C_{VPDB}$ , and they were normalized using NBS-19, NBS-18 and LSVEC to the Vienna Pee Dee Belemnite (VPDB) scale in accordance with the corrections described by Coplen (1988) and Werner and Brand (2001). For this technique, the standard deviation was 0.2 ‰ for oxygen and 0.2 ‰ for carbon.

# Statistical analysis

Sample data ( $\delta^{13}$ C and  $\delta^{18}$ O) of the three species (*E. mexicanus*, *E. conversidens*, and *E. cedralensis*) were analyzed statistically, first by obtaining the mean, standard deviation, minimum, maximum, and range, and afterwards by applying an analysis of variance (ANOVA). To statistically distinguish differences between groups, paired comparisons were made using the Tukey-Kramer honest significant difference (HSD) test for all pairs. Probability level for the statistical test was 95% (p < 0.05); JMP 7.0 SAS Institute software programs were utilized.

The formula proposed by Koch *et al.* (2004) and Koch (2007) was used to estimate the percentage of  $C_3$  and  $C_4$  in the diet:

(100) 
$$\delta^{13}$$
Csample = (100 - X)  $\delta^{13}$ C100%C<sub>3</sub>enamel  
+ (X)  $\delta^{13}$ C100%C<sub>4</sub>enamel (1)

where enamel  $\delta^{13}$ C100%C<sub>3</sub> value is -12.5 ‰ and enamel  $\delta^{13}$ C100%C<sub>4</sub> value is 2.5 ‰, corresponding to estimates for the Late Pleistocene (Koch *et al.*, 2004; Koch, 2007), and *X* is the percent of C<sub>4</sub> plants in the diet (%C<sub>4</sub>). We also analyzed the  $\delta^{13}$ C and  $\delta^{18}$ O values obtained by Pérez-Crespo *et al.* (2009) for Cedral (CE) horses in order to find out if horses from the two localities in west-central Mexico had the same diet as in the locality from north-central Mexico. In order to transform the  $\delta^{18}$ O<sub>VPDB</sub> values into  $\delta^{18}$ O<sub>VSMOW</sub> values, the equation in Faure (1977) was used.

## RESULTS

#### Analysis of $\delta^{13}$ C values

In Tables 1 and 2 we show for each studied taxon the mean, standard deviation, maximum, minimum, range, variance, standard error, and the lower and upper confidence intervals of  $\delta^{13}C$  and  $\%C_4$  values. The individual data values are available in Table S1 of the supplementary material.

The mean  $\delta^{13}$ C value for *E. cedralensis* is 0.32  $^{0}/_{00}$  (%C<sub>4</sub>, 85.49) in samples from LC-PT, and -0.61  $^{0}/_{00}$  (%C<sub>4</sub>, 79.28) in samples from LP-SA. The mean  $\delta^{13}$ C values for the populations of *E. conversidens* are -0.91  $^{0}/_{00}$  (%C<sub>4</sub>, 77.27) for LC-PT and -0.49  $^{0}/_{00}$  (%C<sub>4</sub>, 80.05) for LP-SA.




Figure 3. Photographs of occlusal and labial views (in that order) for third upper molars of the horse species *Equus mexicanus*, *E. conversidens*, and *E. cedralensis* from La Cinta-Portalitos and La Piedad-Santa Ana localities in west-central Mexico. a) and b) UM 104; c) and d) UM 165; e) and f) UM 40; g) y h) CPOEI 256; i) and j) CPOEI 266; k) and l) UM 567. Scale bar 3 cm. For further information see Table S1 of the supplementary material.

For the populations of *E. mexicanus*, the mean value of  $\delta^{13}$ C is -2.45 (%C<sub>4</sub>, 67.0) for LC-PT and -0.86 <sup>0</sup>/<sub>00</sub> (%C<sub>4</sub>, 77.57) for LP-SA (Figure 4a).

Analysis of variance (ANOVA) showed significant differences between  $\delta^{13}$ C values of the three species from the two Mexican west-central localities (degrees of freedom: 5; *F* ratio: 3.1390, *p* > *F*: 0.0255). The Tukey-Kramer HSD paired comparisons indicated significant differences for the populations of *Equus cedralensis* and *E. mexicanus* from LC-PT, whereas the rest of the populations presented similar values for both species with no statistical difference (Figure 4a).

The ANOVA (degrees of freedom: 8; *F* Ratio: 10.3935, p > F: 0.0001) including conspecific populations from the site in north-central Mexico (Cedral, San Luis Potosí) and the paired comparisons made using Tukey-Kramer HSD, showed that one of the populations

of *E. cedralensis* from LC-PT had significantly different values of  $\delta^{13}$ C relative to the population of the same species from Cedral. The populations of *E. conversidens* from west-central and north-central Mexico have similar mean values of  $\delta^{13}$ C, but are significantly different from populations of *E. cedralensis* and *E. mexicanus* from Cedral. The two populations of *E. mexicanus* from west-central Mexico are significantly different in  $\delta^{13}$ C values from the conspecific population from north-central Mexico (Figure 4a).

# Analysis of δ<sup>18</sup>O values

In Table 3 we show the mean, standard deviation, maximum, minimum, range, variance, standard error, and lower and upper confidence intervals of  $\delta^{18}$ O values. The individual data values are available in Table S1 of the supplementary material.

					,		-				
Species	Site	N	Mean	SD	Min	Max	Range	Variance	Std Err	L CI	U CI
E. cedralensis	LC-PT	5	0.32	1.05	-1.24	1.68	2.91	1.10	0.47	-0.98	1.63
E. conversidens	LC-PT	5	-0.91	0.90	-1.93	0.03	1.97	0.80	0.40	-2.02	0.20
E. mexicanus	LC-PT	5	-2.45	0.77	-3.22	-1.50	1.72	0.60	0.35	-3.41	-1.49
E. cedralensis	LP-SA	5	-0.61	1.64	-3.23	1.05	4.28	2.69	0.73	-2.64	1.43
E. conversidens	LP-SA	5	-0.49	1.54	-2.71	1.34	4.05	2.37	0.69	-2.40	1.42
E. mexicanus	LP-SA	5	-0.86	0.56	-1.70	-0.39	1.32	0.31	0.25	-1.55	-0.17

Table 1. Table 1. Summary of values for  $\delta^{13}$ C expressed in ‰ VPDB.

Notes and abbreviations: LC-PT = La Cinta-Portalitos; LP-SA = La Piedad-Santa Ana; N = sample number; SD= standard deviation; Min = minimum; Max = maximum; Ran = range; Std Err = standard error; L CI = lower confidence interval; U CI = upper confidence interval. Values are expressed in ‰ VPDB.

The mean  $\delta^{18}$ O value for *E. cedralensis* from LC-PT is -5.14  $^{0}/_{00}$ , and from LP-SA is -4.03  $^{0}/_{00}$ . The mean  $\delta^{18}$ O value for the populations of *E. conversidens* from LC-PT is -4.80  $^{0}/_{00}$ , and from LP-SA is -5.33  $^{0}/_{00}$ . For the populations of *E. mexicanus*, mean  $\delta^{18}$ O values of -4.28  $^{0}/_{00}$  for LC-PT, and -4.44  $^{0}/_{00}$  for LP-SA were obtained (Figure 4b).

No significant differences in  $\delta^{18}$ O values were found between populations of *E. cedralensis*, *E. conversidens*, and *E. mexicanus* from the two Mexican west-central localities (ANOVA: degrees of freedom: 5; *F* Ratio: 0.6590, *p* > *F*: 0.6578). The paired comparisons with Tukey-Kramer HSD indicated that the populations of these three species have similar mean values of  $\delta^{18}$ O (Figure 4b).

The ANOVA (degrees of freedom: 8; F Ratio: 3.0280, p > F: 0.0108) including the same species populations from the site in north-central Mexico (Cedral, SLP) and the paired comparisons made using Tukey-Kramer HSD, showed that the populations of *E. cedralensis* from LC-PT and *E. conversidens* from LP-SA had a significant difference in the values of  $\delta^{18}$ O with the population of *E. cedralensis* and *E. conversidens* from Cedral. The rest of the species and populations presented similar values of  $\delta^{18}$ O (Figure 4b).

#### DISCUSSION

#### $\delta^{13}$ C and diet

The mean  $\delta^{13}$ C values of the two populations of small-sized slender horse species *Equus cedralensis* from west-central Mexico indicate that they had similar diets, mostly composed of C<sub>4</sub> plants. The population from LC-PT had a diet with a high consumption of C<sub>4</sub> plants (85.49 %); in fact, this population ingested the highest levels of C<sub>4</sub> plants of all analyzed taxa. The population from LP-SA also had a diet with a high consumption of C<sub>4</sub> plants (79.28 %), with the exception of one individual recording a lower consumption of C<sub>4</sub> plants (61.77 %), which could indicate a tendency to a mixed feeder diet ( $C_3/C_4$ ). In comparison with the populations under study, the populations of *E. cedralensis* from Cedral exhibit a mixed feeder diet with consume tendency to  $C_4$  plants (Pérez-Crespo *et al.*, 2009), indicating that in the north-central locality this species consumed a different percentage of  $C_3$  (34.94 %) and  $C_4$  (65.06%) plants.

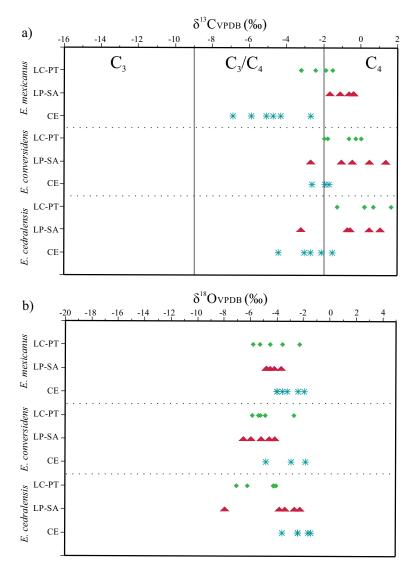
For the medium-sized, robust species *Equus conversidens*, the two populations from west-central Mexico had similar diets, mostly composed by  $C_4$  plants. The population from LC-PT had a diet with a high consumption of  $C_4$  plants (77.27 %). The population from LP-SA also had a diet with a high consumption of  $C_4$  plants (80.04 %), with the exception of one individual that ate 65.23 % of  $C_4$  plants, thus showing a tendency to a mixed feeding diet ( $C_3/C_4$ ). The comparison of the study populations with the one from Cedral analyzed by Pérez-Crespo *et al.* (2009) showed that in both regions *E. conversidens* had a diet mainly composed by  $C_4$  plants; however, the diet of populations from Cedral included more  $C_3$  plants, which also evidences the capacity of this species to ingest  $C_3$  and  $C_4$  plants.

In the case of the large and robust horse species *E. mexicanus*, the populations from west-central Mexico had a different type of diet. The population from LC-PT had a  $C_3/C_4$  mixed feeder diet with tendency to consume  $C_4$  plants, with 32.99 % ingestion of  $C_3$  plants and 67.01 % of  $C_4$  plants, while the population from LP-SA had a diet with a higher consumption of  $C_4$  plants of 77.57 %. This difference in diet could be explained by a more eclectic dietary behavior, different environmental conditions for each site, or that horse specimens of one locality had different radiometric age than those from the other, and other possible explanations. The comparisons of the populations under study with that from Cedral indicate that *E. mexicanus* may have had different dietary behaviors within its geographic distribution. In LP-SA the species was mainly a  $C_4$  feeder, in LC-PT it was a  $C_3/C_4$  mixed feeder with

Table 2. Summary of values for % of C<sub>4</sub> plants consumed.

Species	Site	N	Mean	SD	Min	Max	Range	Variance	Std Err	L CI	U CI
E. cedralensis	LC-PT	5	85.49	7.01	75.10	94.53	19.43	49.08	3.13	76.79	94.19
E. conversidens	LC-PT	5	77.27	5.97	70.44	83.55	13.11	35.61	2.67	69.86	84.68
E. mexicanus	LC-PT	5	67.01	5.16	61.88	73.36	11.48	26.63	2.31	60.60	73.41
E. cedralensis	LP-SA	5	79.28	10.94	61.77	90.30	28.53	119.77	4.89	65.69	92.87
E. conversidens	LP-SA	5	80.04	10.26	65.24	92.26	27.03	105.30	4.59	67.30	92.79
E. mexicanus	LP-SA	5	77.57	3.70	71.97	80.76	8.79	13.72	1.66	72.97	82.17

Notes and abbreviations:  $C_4\%$  = percentage of  $C_4$  plants consumed based on Equation 1 (100)  $\delta^{13}C_{sample} = (100-X) \delta^{13}C_{100\%C_{denamel}} + (X) \delta^{13}C_{100\%C_{denamel}}$ , where enamel  $\delta^{13}C100\%C_3$  value is -12.5 ‰ and enamel  $\delta^{13}C100\%C_4$  value is 2.5 ‰, corresponding to estimates for the Late Pleistocene (Koch *et al.* 2004, 2007); LC-PT = La Cinta-Portalitos; LP-SA = La Piedad-Santa Ana; N = sample number;; SD= standard deviation; Min = minimum; Max = maximum; Ran = range; Std Err = standard error; L CI = lower confidence interval; U CI = upper confidence interval. Values are expressed in ‰ VPDB.



50 % consumption of each carbon-type plants; this could indicate an eclectic dietary behavior in the consumption of plants of *E. mexicanus* related with the vegetation available in the region they occupied.

The different feeding styles observed in sites from west-central and north-central Mexico (mainly composed by  $C_4$ ,  $C_3/C_4$  with a tendency to  $C_4$ , and 50 %  $C_3/C_4$ ) indicates that, during the Late Pleistocene, *E. mexicanus* was the horse species with the greatest diet diversity and more eclectic dietary behavior. Similarly, the horse with the second most variable diet observed in the three sites was *E. cedralensis*, with a diet mainly composed by  $C_4$  plants in both west-central sites, and a  $C_3/C_4$  diet in the north-central Mexico site. Finally the horse with the more homogenous dietary behavior observed in both regions was *E. conversidens* with a diet mainly composed of  $C_4$  plants.

Our results agree with previous reports stating that not all Late Pleistocene Mexican horses from these areas were exclusive  $C_4$  plant eaters, because these species can ingest plant material having different levels of abrasiveness (i.e., from trees, shrubs and grasses) (Barrón-Ortiz *et al.*, 2014; Marín-Leyva *et al.*, 2016), and different hypotheses were proposed to explain that dietary heterogeneity: 1) Dietary variability in some species like *E. mexicanus* and *E. cedralensis* related to an eclectic dietary behavior observed in other *Equus* populations by MacFadden *et al.* (1999), Perez-Crespo *et al.* (2009), and Prado *et al.*  Figure 4. Comparison between individual values of  $\delta^{13}$ C (a) and  $\delta^{18}$ O (b) for the species under study and the population from Cedral (Pérez-Crespo *et al.*, 2009). Species abbreviations: *Equus cedralensis* = E.ce; *E. conversidens* = E.co; *E. mexicanus* = E.mx. Site abbreviations: La Cinta-Portalitos = LC-PT; La Piedad-Santa Ana = LP-SA; Cedral = CE. Symbols: diamonds = LC-PT; triangles = LP-SA; asterisks = CE. Values are expressed in ‰ VPDB.

(2011); 2) Resource partitioning (similar sympatric species compete for resources) like that shown by Koch *et al.* (1998); and 3) Extant (Hoppe *et al.*, 2004a) and fossil (Kaiser, 2003) horses diet depending upon the type and amount of food available for eating, which would be dependent on environmental conditions.

#### Resource partitioning in west-central Mexico

Our preliminary results suggest two different diet types in horse species from the LC-PT locality, one with high consumption of  $C_4$  plants for *E. cedralensis* and *E. conversidens*, and one with consumption of  $C_3/C_4$  plants for *E. mexicanus*. We also found a high percentage range of ingestion of C4 plants between populations (for example between *Equus cedralensis* and *Equus mexicanus* the range is 18.48 %). This could evidence resource partitioning between horse species in order to avoid competition, which would be supported by the existence in this area of a more diverse environment providing a more ample diversity of available food sources from either  $C_3$  or  $C_4$  plants. The latter result is corroborated by the two different dietary behaviors found by Marín-Leyva *et al.* (2016) in the same site using meso- and microwear analysis.

The three horse species in LP-SA showed a diet with a low percentage range of ingestion of C4 plants between populations (for example, between *Equus conversidens* and *Equus mexicanus* the range is

				•		-					
Species	Site	N	Mean	SD	Min	Max	Range	Variance	Std Err	L CI	U CI
E. cedralensis	LC-PT	5	-5.14	1.40	-7.05	-4.02	3.04	1.96	0.63	-6.88	-3.40
E. conversidens	LC-PT	5	-4.80	1.24	-5.85	-2.68	3.17	1.54	0.55	-6.34	-3.26
E. mexicanus	LC-PT	5	-4.28	1.40	-5.77	-2.28	3.50	1.96	0.63	-6.02	-2.54
E. cedralensis	LP-SA	5	-4.03	2.27	-7.94	-2.28	5.66	5.14	1.01	-6.85	-1.22
E. conversidens	LP-SA	5	-5.33	0.97	-6.58	-4.22	2.36	0.94	0.43	-6.53	-4.13
E. mexicanus	LP-SA	5	-4.44	0.47	-4.84	-3.71	1.13	0.22	0.21	-5.02	-3.85

Table 3. Summary of values for  $\delta^{18}$ O expressed in ‰ VPDB.

Notes and abbreviations: LC-PT = La Cinta-Portalitos; LP-SA = La Piedad-Santa Ana; N = sample number; SD= standard deviation; Min = minimum; Max = maximum; Ran = range; Std Err = standard error; L CI = lower confidence interval; U CI = upper confidence interval. Values are expressed in ‰ VPDB.

2.47 %). Only two individuals, each of *E. cedralensis* and *E. conversidens*, showed a diet of mixed  $C_3/C_4$  feeder (UM 567: 61.67 % $C_4$  and CPOEI 267: 23 % $C_4$ ); an evidence discarding the existence in the area of resource partitioning between horse species. This could be due to a high abundance of  $C_4$  plants permitting the coexistence of the three horse species, an explanation corroborated by the single dietary behavior found in the same locality by Marín-Leyva *et al.* (2016) using meso- and microwear analyses.

#### $\delta^{18}$ O and water source, elevation, and precipitation

On the basis of the mean, range and similarities of  $\delta^{18}$ O values we found in populations of *E. cedralensis, E. conversidens* and *E. mexicanus* from west-central Mexico (Table 1), it can be inferred that these extinct horses drank water from a similar source and presented a similar variability of  $\delta^{18}$ O as that observed in extant horses (Hoppe *et al.*, 2004a, 2005).

In fossil gomphotheres that lived in South America, Sánchez et al. (2004) and Pérez-Crespo et al. (2016) observed that  $\delta^{18}$ O values in enamel decreased at higher altitudes, suggesting that low  $\delta^{18}$ O values would be characteristic of high elevation areas. Based on the observations of Sánchez et al. (2004), our results would indicate that the  $\delta^{18}O$ values in the studied horses might correspond to high altitude areas. This relation between low  $\delta^{18}$ O values and higher altitude is associated to the continuous condensation of atmospheric vapor and rainout of the condensed phase, which takes place when air masses climb up along the slopes of high mountains and cool off as a consequence of adiabatic expansion, causing  $\delta^{18}$ O enrichment of precipitated water, relative to  $\delta^{18}$ O values in remainder vapor (Gonfiantini *et al.*, 2001). We however observed some individuals from LP-SA with  $\delta^{18}$ O values that would correspond to low elevation areas like: CPOEI 252: -2.28 % and CPOEI 265: -2.70 % both identified as E. cedralensis. This could indicate that elevation did not affect the  $\delta^{18}$ O values in this region, or that individuals with extreme  $\delta^{18}$ O values were migrants. Another two explanations for this observation would be that we analyzed different moments of mineralization in the teeth, similar to the findings of Pérez-Crespo et al. (2012b) for some populations of Mammuthus columbi from Mexico, or that the dynamics of enrichment and depletion of  $\delta^{18}$ O is similar in these two localities belonging to the Lerma-Chapala basin, located less than 100 km away, and at a similar elevation (Priego et al., 2003).

The differences found in the mean  $\delta^{18}$ O values between populations of *E. cedralensis* and *E. conversidens*, but not of *E. mexicanus*, from westcentral and north-central Mexico, indicates that horses were drinking water from isotopically distinct reservoirs and could be explained by different factors affecting the dynamics of enrichment and depletion of  $\delta^{18}$ O in surface water, such as altitude, latitude, temperature, distance from the sea, rainy seasons, and the effects in precipitation patterns caused by the complex Mexican topography (Sánchez *et al.*, 2004; Metcalfe, 2006; Wassenaar et al., 2009). Another factor that should be taken into account is the amount effect (related to the volume of precipitation). This amount effect may in tropical regions cause that isotopic values of oxygen in rainwater become more negative in the summer, because of the large amount of rainfall during this season both from hurricanes and monsoons (Dansgaard, 1964). Bradbury (1997, 2000) noted that, during the Last Glacial Maximum (LGM), the western area of the Trans-Mexican Volcanic Belt experienced increased humidity and precipitation due to the migration to the south of the intertropical convergence zone, as well as to an increased intensity and frequency of northern winds that caused an extensive regime of rains similar to a monsoon (Caballero et al., 2010). Bernal et al. (2011) and Lachniet et al. (2013, 2014), based on  $\delta^{18}$ O values from stalagmites, demonstrated that during the Late Pleistocene (the last 22 ka) rain water  $\delta^{18}$ O in western Mexico was modulated by the amount effect, and had a large variability. Those records also support a wet LGM and discard the suggestion of Caballero et al. (2010) that such conditions might have been the result of enhanced westerlies and polar incursions (locally known as "nortes").

Due to the minimal distance between the two west-central sites and their similar altitude above sea level, the variability found in the enamel  $\delta^{18}$ O values of the west-central populations, in comparison with the north-central horses, could be more related to the amount effect than to the altitude. However, given the lack of datings it is not possible to resolve whether the differences in the oxygen isotopic values observed in horses are due to heavy rains in this area during the Late Pleistocene, or to age differences between horse populations.

#### Ecomorphology and diet

According to the ecomorphological characteristics of each horse species, E. cedralensis and E. conversidens are assumed to have lived in open environments on compacted soils (Marín-Leyva, 2011; Alberdi et al., 2014), therefore exhibiting diets with high level of consumption of C<sub>4</sub> plants. This hypothesis is corroborated in all studied horse populations from western-central and north-central Mexico, with the exception of E. cedralensis from Cedral, which exhibited a diet with 35 % C<sub>3</sub> plant consumption. Marín-Leyva (2011) and Alberdi et al. (2014) assumed that E. mexicanus lived in more closed environments on uncompacted soil and, therefore, its diet would show an increased ingestion of C3 plants. This hypothesis was corroborated in two populations displaying a  $C_3/C_4$  mixed diet, one from the west-central locality LC-PT, and another one from north-central Mexico (Cedral). This assumption was, however, not corroborated in the population of E. mexicanus from one of the west-central localities (LP-SA) that displayed a consumption of 77.5 % of C4 plants. The observed ecomorphological and dietary characteristics of the studied horse species could evidence that these ecomorphological characteristics give horses a different degree of capacity for living in different niches, therefore avoiding competition for food resources; however, depending on the horses' needs they could live in different environments and eat different types of plants, like did the populations studied by Hoppe *et al.* (2004a). More research needs to be made on the relation of body mass, limb proportions and diet to arrive to more robust conclusions.

# Habitat

Our preliminary results from stable isotopes of <sup>13</sup>C and <sup>18</sup>O analyses indicate two possible dietary behaviors in LC-PT (C4 grazer and  $C_3/C_4$  mixed feeder), and the individual  $\delta^{13}$ C values indicate minimal and maximal presence of C4 plants of 61.87 % and 94.52 %, respectively, indicating a mixture in the dietary plant components resulting from a highly heterogeneous environment with open and closed vegetation types containing variable proportions of grasses, herbs, shrubs and trees. The latter assumption is corroborated by the two types of diet found by Marín-Leyva et al. (2016), which indicates the presence of vegetation elements with different physical properties. This finding is in accordance with the varied fossil faunal association of the locality and the wide range of feeding styles reflected by the record of forest dwelling browsers such as Odocoileus (Koch et al., 1998), grazer taxa adapted to more open areas such as Bison (Koch et al., 2004; Pérez-Crespo et al., 2014), and ecologically intermediate taxa such as Mammuthus columbi, Camelops and Hemiauchenia (Koch et al., 1998; Feranec and MacFadden, 2000; Feranec, 2007; Higgins and MacFadden, 2009; Pérez-Crespo et al., 2012b, 2014; Gutiérrez-Bedolla et al., 2016). Further, the presence of amphibians registered by Pérez-González and Godínez-García (2007) suggests the presence of permanent water bodies in the area. The isotopic compositions of the studied fossil horse teeth are also consistent with vegetation data inferred from pollen studies for the site made by Israde-Alcántara et al. (2010b), who found an ample variety of vegetation types and flora, with presence of grasses (Poaceae), herbs, and shrubs (Chenopodiaceae, Amaranthaceae, Asteraceae, Ranunculaceae), and elements from riparian (gallery) forests (Salix sp.). Based on these facts, we deduced that the habitat at LC-PT was highly heterogeneous with a mixture of mixed forests in higher altitude areas, grassland or savanna in the open areas, and wetlands surrounding a paleolake.

In contrast, our preliminary results from LP-SA indicate a drier and more seasonal ecosystem with more open scenarios and a higher diversity of C<sub>4</sub> plants in this locality, where the dominant feeding type was  $C_4$  grazer, with the exception of two individuals with  $C_3/C_4$  diets. The individual  $\delta^{13}$ C values indicates maximal and minimal presences of C<sub>4</sub> plants of 61.77 % and 92.26 %, respectively, which is corroborated by the single type of diet found by Marín-Leyva et al. (2016) indicating the abundance of highly abrasive plant components. These paleoenvironmental inferences are confirmed by the abundance of fossil Bison in the site (Koch et al., 2004; Pérez-Crespo et al., 2014). Certainly, the two individuals with C3/C4 diets that we observed and the reports of other taxa (Odocoileus, Mammuthus columbi, Camelops and Hemiauchenia) in this fossil site (Koch et al., 1998; Feranec and MacFadden, 2000; Feranec, 2007; Pérez-Crespo et al., 2012b, 2014; Gutiérrez-Bedolla et al., 2016) are indicators of the presence of woody vegetation (shrubs and trees). This is compatible with the dietary homogeneity that we found in this site, since Equus species from LP-SA would have been probably restricted to the more open landscapes.

#### CONCLUSIONS

Oxygen and carbon isotopic analyses of fossil tooth enamel of three species of horses from two localities in west-central Mexico, indicate the presence of two feeding styles in La Cinta-Portalitos: one conformed by *E. mexicanus* with a diet composed by  $C_3/C_4$  plants, and another represented by *E. conversidens* and *E. cedralensis* with high consumption of  $C_4$  plants, while for La Piedad-Santa Ana only one feeding group was observed to be present, which includes the three species (*E. mexicanus*, *E. conversidens* and *E. cedralensis*), with a diet mainly composed by  $C_4$  plants.

If our preliminary results are further corroborated, the horse species with the greatest diet diversity and more eclectic behavior during the Late Pleistocene in the west-central and north-central areas of Mexico was *E. mexicanus*, followed by *E. cedralensis*, and *E. conversidens*. This indicates that horses were not exclusive  $C_4$  plants eaters, likely due to dietary variability, resource partitioning, or type and amount of available food depending upon the environment.

The two feeding types in La Cinta-Portalitos could evidence some resource partitioning and environment diversity in this area, while for La Piedad-Santa Ana the presence of only one feeding type would indicate absence of resource partitioning and the abundance of a single type of food plant.

We found that the  $\delta^{18}$ O values for some species could vary among regions, whereas values for other species can be the similar within a region, and assumed this to be due to the dynamics of enrichment and depletion of  $\delta^{18}$ O in surface water in Mexico, a process that can be influenced by different geographic factors, the migratory movements of animals during their life, and the age at which the teeth are mineralized.

The ecomorphological characteristics of some horse populations could predict the type of diet; however those predictions are not true for other populations, indicating that relationships between body mass, limb proportions and diet are more complex, and that more research is needed to reach to more robust conclusions.

Using the type of diet and the associated taxa found in each locality as proxies for habitats, we found that La Cinta-Portalitos locality had a high habitat heterogeneity with forest in the higher areas, grassland or savanna in lower, open areas, and wetlands close to a lake. In contrast, La Piedad-Santa Ana was a more open scenario with a higher diversity of C<sub>4</sub> plants and presence of woody vegetation including shrubs and trees.

#### **ACKNOWLEDGEMENTS**

The authors thank all the students (Facultad de Biología, Universidad Michoacana de San Nicolás de Hidalgo-UMSNH-) and colleagues (*Organización Especial de Investigación*, La Piedad, Michoacán) who helped during the field campaigns in the localities here reported. We thank the Laboratorio de Ecofisiología (*Instituto de Investigación Recursos Naturales*-INIRENA-, UMSNH), *Laboratorio Universitario de Geoquímica Isótopica* (LUGIS, UNAM), Francisco J. Otero, and Rafael Puente for samples analysis. We also thank Juan Pablo Bernal, an anonymous reviewer, and technical editor Teresa Orozco Esquivel for their comments, which significant improved the manuscript. This work was funded by the Mexican Consejo Nacional de Ciencia y Tecnología (CONACyT) (ref. 132620 and grant to AHM-L).

#### SUPPLEMENTARY MATERIAL

Supplementary Table S1 "Isotopic data and percent  $C_4$  plants in diets of Late Pleistocene horses from two localities in west-central Mexico" can be found at the journal web site <a href="http://rmcg.unam.mx/">http://rmcg.unam.mx/</a>, in the table of contents of this issue.

#### REFERENCES

- Alberdi, M.T., Arroyo-Cabrales, J., Marín-Leyva, A.H., Polaco, O.J., 2014, Study of Cedral Horses and their place in the Mexican Quaternary: Revista Mexicana de Ciencias Geológicas, 31(2), 221-237.
- Andrade, J.L., de la Barrera, E., Reyes-García, C., Ricalde, M.F., Vargas-Soto, G., Cervera, C.J., 2007, El metabolismo ácido de las crasuláceas: diversidad, fisiología ambiental y productividad: Boletín de la Sociedad Botánica de México, 87, 37-50.
- Barrón-Ortiz C.R., Theodor J.M., Arroyo-Cabrales J.A., 2014, Dietary resource partitionning in the Late Pleistocene horses from Cedral, north-central Mexico: evidence from the study of dental wear: Revista Mexicana de Ciencias Geológicas, 31(2), 260-269.
- Behrensmeyer, A.K., Hook, R.S., Badgley, C.E., Boy, J.A., Chapman, R.E., Dodson, P., Gastaldo, R.A., Graham, R.W., Martin, L.D., Olsen, P.E., Spicer, R.A., Taggart, R.E., Wilson, M.V.H., 1992, Paleoenvironmental contexts and taphonomic modes, *in* Behrensmeyer, A.K., Damuth, J.D., DiMichelle, W.A., Potts, R., Sues, H.-D., Wing, S.L., (eds), Terrestrial ecosystems through time: The evolutionary paleoecology of terrestrial plants and animals: University of Chicago Press, Chicago, 15-136.
- Bell, C.J., Lundelius Jr., E.L., Barnosky, A.D., Graham, R.W., Lindsay, E.H., Ruez Jr., D.R., Semken Jr., H.A., Webb, S.D., Zakrzewsky, R.J., 2004, Chapter 7: The Blancan, Irvingtonian and Rancholabrean Mammal Ages, *in* Woodburne, M.O., (ed.), Late Cretaceous and Cenozoic mammals of North America: Biostratigraphy and Geocronology: New York, Columbia University Press., 232-314.
- Bender, M.M., 1971, Variations in the <sup>13</sup>C/<sup>12</sup>C Ratios of Plants in Relation to the Pathway of Photosynthetic Caron Dioxide Fixation: Phytochemistry, 10, 1239-1245.
- Bernal, J.P., Lachniet, M., McCulloch, M., Mortimer, G., Morales, P., Cienfuegos, E., 2011, A speleotherm record of Holocene variability from Southwestern Mexico: Quaternary Research, 75, 104-113.
- Bradbury, J.P., 1997, Sources of glacial moisture in Mesoamerica: Quaternary International, 43-44, 97-110.
- Bradbury, J.P., 2000, Limnologic history of Lago de Paztcuaro, Michoacán, México for the past 48,000 years: impact of climate and man: Palaeogeography, Palaeoclimatology, Palaeoecology, 163, 69-95.
- Bryant, J.D., Froelich, P.N., 1995, A model of oxygen isotope fractionation in body water of large mammals: Geochimica et Cosmochimica Acta, 59, 4523-4537.
- Bryant, J.D., Luz, B., Froelich, P.N., 1994, Oxygen isotopic composition of fossil horse tooth phosphate as a record of continental paleoclimate: Palaeogeography, Palaeoclimatology, Palaeoecology, 107, 303-316.
- Caballero, M., Lozano-García, S., Vázquez-Selem, L., Ortega, B., 2010, Evidencias de cambio climático y ambiental en registros glaciales y en cuencas lacustres del centro de México durante el último máximo glacial: Boletín de la Sociedad Geológica Mexicana, 62(3), 359-377.
- Cerling, T.E., Harris, J.M. 1999, Carbon isotope fractionation between diet and bioapatite in ungulate mammals and implications for ecological and paleoecological studies: Oecologia, 120(3), 347-363.
- Cerling, T.E., Wang, Y., Quade, J., 1993, Expansion of C<sub>4</sub> global ecological change in the Late Miocene: Nature, 361, 344-345.
- Cerling, T.E., Harris, J.M., MacFadden, B.J., Leakey, M.G., Quade, J., Eisenmann, V. Ehleringer, J.R., 1997, Global vegetation change through the Miocene/ Pliocene boundry: Nature, 389, 153-158.
- Coplen, T.B., 1988, Normalization of oxygen and hydrogen isotope data: Chemical Geology, 72, 293-297.
- D'Angela, D., Longinelli, A, 1990, Oxygen isotopes in living mammal's bone phosphate: further results: Chemical Geology (Isotope Geoscience Section), 86, 75-82.

Dansgaard, W., 1964, Stable isotopes in precipitation: Tellus, 16(4), 436-468.

Decker, J.E., de Wit, M.J., 2005, Carbon isotope evidence CAM photosynthesis in the Mesozoic: Terra Nova, 18, 9-17.

- Delgado, H.A., Iacumin, P., Stenni, B., Sánchez C.B., Longinelli, A., 1995, Oxygen isotope variations of phosphate in mammalian bone and tooth enamel: Geochemical et Cosmochimica Acta, 59, 4299-4305.
- Díaz-Sibaja, R., 2013, Los rumiantes (Ruminantia: Bovidae y Cervidae) del Pleistoceno (Rancholabreano) de dos sitios del centro-occidente de México: Morelia, Michoacán, México, Universidad Michoacana de San

Nicolás de Hidalgo, Facultad de Biología, M.Sc. Thesis, 185 pp.

- Díaz-Sibaja, R., López-García, J.R., Arroyo-Cabrales, J., Jiménez-Hidalgo, E., Tejeda-Alvarado, F., Ponce-Saavedra, J., García-Zepeda, M.L., 2014, Cérvidos (Cervidae) del Rancholabreano de Michoacán-Guanajuato, *in* XII Congreso Nacional de Mastozoología, Puebla de los Ángeles, Puebla de Zaragoza, México: México, Asociación Mexicana de Mastozoología, A.C., Memorias congreso (paleontología), resumen, 1.
- Ehleringer, J.R., Field, C.B., Liz, Z.F., Kuo, C.Y., 1986, Leaf carbon isotope ratio and mineral composition in subtropical plants along an irradiance cline: Oecologia, 70, 520-526.
- Ehleringer, J.R., Sage, R.F., Flanagan, L.B., Pearcy, R.W., 1991, Climate change evolution of  $C_4$  photosynthesis: Trends in Ecology and Evolution, 6, 95-99.
- Faure, G., 1977, Principles of Isotope Geology: New York, John Wiley and Sons, 464 pp.
- Feranec, R.S., 2004, Isotopic evidence of saber-tooth development, growth rate, and diet from the adult canine of *Smilodon fatalis* from Rancho La Brea: Palaeogeography, Palaeoclimatology, Palaeoecology, 206(3-4), 303-310.
- Feranec, R.S., 2007, Ecological generalization during adaptive radiation: evidence from Neogene mammals: Evolutionary Ecology Research, 9, 555-577.
- Feranec, R.S., MacFadden, B.J., 2000, Evolution of the grazing niche in Pleistocene mammals from Florida: evidence from stable isotopes: Palaeogeography, Palaeoclimatology, Palaeoecology, 162, 155-169.
- Feranec, R.S., MacFadden, B.J., 2006, Isotopic discrimination of resource partitioning among ungulates in C<sub>3</sub>-dominated communities from the Miocene of Florida and California: Paleobiology, 32, 191-205.
- Ferrusquía-Villafranca, I., Arroyo-Cabrales, J., Martínez-Hernández, E., Gama-Castro, J., Ruiz-González, J., Polaco, O.J., Johnson, E., 2010, Pleistocene mammals of México: A critical review of regional chronofaunas climate change response and biogeographic provinciality: Quarterary International, 212, 53-104.
- Fricke, H., 2007, Stable isotope geochemistry of bonebed fossil: Reconstructing Paleoenvironments, Paleoecology, and Paleobiology *in* Roger, R.A., Eberth D.A., Fiorillo A.R., (eds.), Bonebeds Genesis, Analysis, and Paleobiological Significance: Chicago, USA, The University of Chicago Press 437-490.
- García-Reyes, A., 2004, Estudio estratigráfico y paleontológico de la La Cinta, Michoacán México: Morelia, Michoacán, México, Universidad Michoacana de San Nicolás de Hidalgo, Facultad de Biología, tesis de licenciatura, 80 pp.
- García-Zepeda, M.L., 2006, Nuovi dati Paleontologici dalla depressione lacustre di Cuitzeo Michoacán, México: Firenze, Toscana, Italia, Morelia, Universita degli studi di Firenze, doctoral thesis, 115 pp.
- Gonfiantini, R., Roche, M-Al., Olivry, J-C., Fontes, J-C., Zuppi, G.M., 2001, The altitude effect on the isotopic composition of tropical rains: Chemical Geology, 181, 147-167.
- Gutiérrez-Bedolla M, García-Zepeda M.L., López-García J.R., Arroyo-Cabrales J., Marín-Leyva A.H., Mélendez-Herrera E., Fuentes-Farías A.L., 2016, Diet and habitat of *Mammuthus columbi* (Falconer, 1857) from two Late Pleistocene localities in central western Mexico: Quaternary International, 406, part B, 137-146, dx.doi.org/10.1016/j.quaint.2015.08.022.
- Hibbard, C.J., 1955, Pleistocene vertebrates from the Upper Becerra (Becerra Superior) Formation, valley of Tequixquiac, Mexico, with notes on the other Pleistocene forms: University of Michigan, Museum of Paleontology Contributions, 12, 47-96.
- Higgins, P., MacFadden, B.J., 2009, Seasonal and geographic climate variabilities during the Last Glacial Maximum in North America: Applying isotopic analysis and macrophysical climate models: Palaeogeography, Palaeoclimatology, Palaeoecology, 283(1-2), 15-27.
- Hoppe, K.A., Amundson, R., Vavra, M., McClaran, M.P., Anderson, D.L., 2004a, Isotope analyses of equid teeth from modern North American feral horses: implications for paleoenvironmental reconstructions: Palaeogeography, Palaeoclimatology, Palaeoecology, 203, 299-311.
- Hoppe, K.A., Stover, S.M., Pascoe, J.R., Amundson, R., 2004b, Patterns of tooth enamel biomineralization in modern domestic horses: Implications for isotopic microsampling: Palaeogeography, Palaeoclimatology, Palaeoecology, 206, 355-365.
- Hoppe, K.A., Stuska, S., Amundson, R., 2005, The implications for paleodietary and paleoclimatic reconstructions of intrapopulation variability in the oxygen and carbon isotopes of teeth from modern feral horses: Quaternary

Research, 64(2), 138-146.

- Hofmann, R.R., Stewart, D.R.M., 1972, Grazer or browser: a classification based on stomach structure and feeding habits of East Africa ruminants: Mammalia, 36, 226-240.
- Israde-Alcántara, I., Garduño-Monroy, V.H., Ortega-Murillo, R., 2002, Paleoambiente lacustre del Cuaternario tardío en el centro del lago de Cuitzeo: Hidrobiologica, 2, 61-78.
- Israde-Alcántara, I., Miller, W.E., Garduño-Monroy, V.H., Barron, J., Rodriguez-Pascua, M.A., 2010a, Palaeoenvironmental significance of diatom and vertebrate fossil from Late Cenozoic tectonic basins in west-central México: A review: Quaternary International, 219, 79-94.
- Israde-Alcántara, I., Velázquez-Durán, R., Lozano-García, M.S., Bischoff, J., Domínguez-Vázquez, G., Garduño-Monroy, V.H., 2010b, Evolución Paleolimnológica del Lago Cuitzeo, Michoacán durante el Pleistoceno-Holoceno: Boletín de la Sociedad Geológica Mexicana, 62(3), 345-357.
- Kaiser, T.M., 2003, The dietary regimes of two contemporaneous populations of *Hippotherium primigenium* (Perissodactyla, Equidae) from the Vallesian (Upper Miocene) of Southern Germany: Palaeogeography, Palaeoclimatology, Palaeoecology, 198(3-4), 381-402.
- Koch, P.L., 2007, Isotopic study of the biology of modern and fossil vertebrates, in Michener, R., Lajtha, K., (eds.), Stable isotopes in ecology and environmental science: Oxford United Kingdom, 2nd Edition, Blackwell publishing., 99-154.
- Koch, P.L., Tuross, N., Fogel, M.L., 1997, The effects of sample treatment and diagenesis on the isotopic integrity of carbon in biogenic hydroxylapatite: Journal of Archaeological Science, 24, 417-429.
- Koch, P.L., Hoppe, K.A., Webb, S.D., 1998, The isotopic ecology of late Pleistocene mammals in North America, Part 1. Florida: Chemical Geology, 152, 119-138.
- Koch, P.L., Diffenbaugh, N.S., Hoppe, K.A., 2004, The effects of late Quaternary climate and PCO<sub>2</sub> change on C<sub>4</sub> plant abundance in the south-central United States: Palaeogeography, Palaeoclimatology, Palaeoecology, 207(3-4), 331-357.
- Kohn, M.J., 1996, Predicting animal  $\delta^{18}$ O: accounting for diet and physiological adaptation: Geochemical et Cosmochimica Acta, 60, 4811-4829.
- Kolodny, Y., Luz, B., Navon, O., 1983, Oxygen isotope variation in phosphate of biogenic apatites, I. Fish bone apatite-rechecking the rules of the game: Earth Planetary Science Letter, 64, 398-404.
- Lachniet, M.S., Asmeron, Y., Bernal, J.P., Polyak, V. J., Vazquez-Selem, L., 2013, Orbital pacing and ocean circulation-induced collapses of the Mesoamerica monsoon over the past 22,000 y: Proceedings of National Academy Sciences, 110(23), 9255-9260.
- Lachniet, M.S., Denniston, R.F., Asmeron, Y., Polyak, V. J., 2014, Orbital control of western North America atmospheric circulation and climate over two glacial cycles: Nature communications 5, 3805, DOI 10.1038/ncomms4805.
- Lee-Thorp, J.A., Van Der Merwe, N.J., Brain, C.K., 1989, Isotopic evidence for dietary differences between two extinct baboon species from Swartkrans: Journal of Human Evolution, 18, 183-190.
- Longinelli, A., 1984, Oxygen isotopes in mammalian bone phosphate: a new tool for paleohydrological and paleoclimatological research?: Geochemical et Cosmochimica Acta, 48, 385-390.
- Longinelli, A., Nuti, S., 1973, Revised phosphate-water isotopic temperature scale: Earth Planetary Science Letter, 19, 373-376.
- Luz, B., Kolodny, Y., Horowitz, M., 1984, Fractionation of oxygen isotopes between mammalian bone-phosphate and environmental drinking water: Geochemical et Cosmochimica Acta, 48, 1689-1693.
- MacFadden, B.J., Cerling, T.E., 1996, Mammalian herbivore communities, ancient feeding ecology, and carbon isotopes: a 10 million-year sequence from the Neogene of Florida: Journal of Vertebrate Palaeontology, 16, 103-115.
- MacFadden, B.J., Cerling, T.E., Harris, J.M., Museum, F., 1999, Ancient latitudinal gradients of  $C_3/C_4$  grasses interpreted from stable isotopes of New World Pleistocene horse (*Equus*) teeth: Global Ecology and Biogeography, 137-149.
- Marín-Leyva, A.H., 2008, Especies de caballos (Equus: Equidae) del Pleistoceno tardío de La Cinta, Michoacán: Morelia, Michoacán, México, Universidad Michoacana de San Nicolás de Hidalgo, Facultad de Biología, Bachelor Thesis, 102 pp.

Marín-Leyva, A.H., 2011, Caballos del Pleistoceno y sus paleoambientes en

dos cuencas de Michoacán: Morelia, Michoacán, México, Universidad Michoacana de San Nicolás de Hidalgo, Facultad de Biología, M.Sc. Thesis, 167 pp.

- Marín-Leyva, A.H., DeMiguel, D., García-Zepeda M.L., Ponce-Saavedra, J., Arroyo-Cabrales, J., Schaaf, P., Alberdi, M.T., 2016, Diet adaptability of Late Pleistocene *Equus* from West Central Mexico: Palaeogeography, Palaeoclimatology, Palaeoecology, 441, 748-757.
- Metcalfe, S.E., 2006, Late Quaternary environments of the northern deserts and central Transvolcanic belt of México: Annals of Missouri Botanical Garden, 93, 258-73.
- O'Leary, M.H., 1988, Carbon isotopes in photosynthesis: BioScience, 38, 328-336.
- Owen, R., 1869, On fossil remains of Equines from Central and South America referable to *Equus conversidens* Ow. *E. tau* Ow., and *E. arcidens* Ow: Philosophical Transactions of Royals Society of London, 159, 559-573.
- Palmqvist, P., Gröcke, D.R., Arribas, A., Fariña, R.A., 2003, Paleoecological reconstruction of a lower Pleistocene large mammal community using biogeochemical (δ<sup>13</sup>C, δ<sup>15</sup>N, δ<sup>18</sup>O, Sr: Zn) and ecomorphological approaches: Paleobiology, 29, 205-229.
- Pérez-González, M.S., Godínez-García, V., 2007, Pequeños Vertebrados Fósiles y La Bioestratigrafía de La Cinta, Michoacán y Portalitos, Guanajuato: Morelia, Michoacán, México, Universidad Michoacana de San Nicolás de Hidalgo, Facultad de Biología, Bachelor Thesis, 93 pp.
- Pérez-Crespo, V.A., Sánchez C.B., Arroyo-Cabrales, J., Alberdi, M.T., Polaco, O.J., Santos-Moreno, A., Morales-Puente, P., Benammi, M., Cienfuegos-Alvarado, E., 2009, La dieta y el hábitat del mamut y los caballos del Pleistoceno tardío de El Cedral: Revista Mexicana de Ciencias Geológicas, 26(2), 347-355.
- Pérez-Crespo, V.A., Arroyo-Cabrales, J., Alva-Valdivia, L.M., Morales-Puente, P. Cienfuegos-Alvarado, E., 2012a, Datos isotópicos (δ<sup>13</sup>C, δ<sup>18</sup>O) de la fauna pleistocenica de la Laguna de las Cruces, San Luis Potosí, México: Revista Mexicana de Ciencias Geológicas, 29(2), 299-307.
- Pérez-Crespo, V.A., Arroyo-Cabrales, J., Benammi, M.,B., Johnson E., Polaco., O.J., Santos-Moreno A., Morales-Puente, P., Cienfuegos-Alvarado, E., 2012b, Geographic variation of diet and habitat of the Mexican populations of Columbian Mammoth (*Mammuthus columbi*): Quaternary International, 276-277, 8-16.
- Pérez-Crespo, V.A., Alva-Valdivia, L.M., Arroyo-Cabrales, J., Morales-Puente, P., Cienfuegos-Alvarado, E., Otero, F.J., 2014, Marcadores Biogeoquímicos de  $\delta^{13}$ C y  $\delta^{18}$ O: Inferencia sobre dieta y hábitat de mamíferos que habitaron en el Pleistoceno tardío en México: México D.F., Monografías del Instituto de Geofísica UNAM, 63 pp.
- Pérez-Crespo, V.A., Prado, J.L., Alberdi, M.T., Arroyo-Cabrales, J., Johnson, E., 2016, Diet and hábitat for six american Pleistocene Proboscideans species using carbón and oxygen stables isotopes: Ameghiniana, 53(1), 39-51, doi:10.5710/AMGH.02.06.2015.2842.
- Prado, J.L., Sánchez, C.B., Alberdi, M.T., 2011, Ancient feeding ecology inferred from stable isotopic evidence from fossil horses in South America over the past 3 Ma: BioMed Central Ecology, 11, 1-13.
- Priego, A., Morales, H., Fregoso, A., Márquez, R., Cotler, H., 2003, Diagnóstico Bio-Físico, *in* Dirección de Manejo Integral de Cuencas Hídricas (ed.), Diagnóstico bio-físico y socio-económico de la cuenca Lerma-Chapala: México Distrito Federal, Instituto Nacional de Ecología, 13-85.
- Plata-Ramírez, R.A., 2012, Camellos Fósiles de La Cinta–Portalitos y La Piedad–Santa Ana Michoacán y Guanajuato, México: Morelia, Michoacán, México, Universidad Michoacana de San Nicolás de Hidalgo, Facultad de Biología, Bachelor Thesis, 70 pp.
- Révész, K.M., Landwehr, J.M., 2002,  $\delta^{13}$ C and  $\delta^{18}$ O isotopic composition of CaCO<sub>3</sub> measured by continuous flow isotope ratio mass spectrometry: statistical evaluation and verification by application to Devils Hole core DHe11 calcite: Rapid Communications in Mass Spectrometry, 16, 1012-2114.
- Sánchez, C.B., Alberdi, M.T., Leone, G., Bonadonna, F.P., Stenni, B., Longinelli A., 1994, Oxygen isotopic composition of fossil equid tooth and bone phosphate: an archive of difficult interpretation: Paleogeography, Paleoclimatology, Paleoecology, 107, 317-328.
- Sánchez, C.B., Prado, J.L., Alberdi M.T., 2004, Feeding ecology, dispersal, and extinction of South American Pleistocene gomphotheres (Gomphotheriidae, Proboscidea): Paleobiology, 30(1), 146-161.

- Smith, B. N. Epstein, S. 1971, Two categories of  $^{13}{\rm C}/^{12}{\rm C}$  ratios for higher plants: Plant Physiology, 47, 380–4.
- Sponheimer, M., Lee-Thorp, J.A., 2001, The oxygen isotope composition of mammalian enamel carbonate fram Morea Estate, South Africa: Oecologia 126, 153-157.
- Vogel, J.C. 1978, Isotopic assessment of the dietary habitats of ungulate: South African Journal of Science, 74, 298-301.
- Wassenaar, L.I., Van Wilgenburg, S.L., Larson, K., Hobson, K.A., 2009, A groundwater isoscape (δ<sup>18</sup>O) for México: Journal of Geochemical Exploration, 102, 123-136.
- Werner, R.A., Brand, W.A., 2001, Referencing strategies and techniques in stable isotope ratio analysis: Rapid Communications in Mass Spectrometry, 15, 501-519.
- Wong, W.W., Cochran W.J., Klish, W.J., Smith, E.O., Lee, L.S., Klein, P.D., 1988, In vivo isotope fractionation factors and the measurement of deuterium and oxygen-18-dilution spaces from plasma, urine, saliva, respiratory water vapor, and carbon dioxide: The American Journal of Clinical Nutrition, 47, 16.

Manuscript received: July 8, 2015 Corrected manuscript received: February 24, 2016 Manuscript accepted: February 26, 2016